



Isla




Isla

The contemporary and intricate Isla design is inspired by shapes and textures found along the seashore. Featured on a comprehensive range of tableware shapes and beverage items, the modern yet graceful Isla embossment is reminiscent of the coastline. Colour enhances the Isla range in a stunning Raku pooling effect and hand applied accent colours in Ocean Blue and Shale Grey.







Inspired by the shoreline

The distinctive and elegant Isla embossment emulates the natural beauty and patterns of the coast. An intricate and stylish design that does not compromise on durability and performance.







Contemporary and graceful for premium or relaxed dining

Enhanced with colour, the intricate Isla embossment intensifies with the addition of Shale Grey and Ocean Blue. A striking Raku pooling effect combines with the embossment to create premium feature pieces. Statement coloured items complement the full white embossed range or work independently as stand alone pieces.











Conference and banqueting

Isla is available in a comprehensive range of tableware shapes and beverage, including presentation plates and footed plates for ease during service. Designed for large scale dining events, the range is lightweight, designed to stack with long lasting durability and strength.









NEW COLLECTION

ISLA GLASS

Clear

Code: GLCL







Organic Glass Plate GLCLOP291 29.5cm 11%" CTN QTY 6



Organic Glass Plate GLCLTBP11 22.5cm 8%" CTN QTY 6



Organic Glass Bowl GLCLOB241 24.5cm 9%" 110cl 37oz CTN QTY 6



Organic Glass Bowl GLCLTBB21 60cl 21oz CTN QTY 6



Organic Glass Bowl GLCLTBB11 17cm 6½" 26.5cl 9.3oz CTN QTY 6



Organic Oval Glass Platter GLCLTBO11 30 x 16.2cm 11% x 6%" CTN QTY 6

ISLA

Topaz Blue/Quartz Black

Code: RKTB/RKBQ













Topaz Blue Deep Coupe Plate • RKTBID271 28.1cm 11" H: 3.7cm CTN QTY 12



25.5cm 10" H: 3.5cm CTN QTY 12



28.1cm 11" H: 3.7cm CTN QTY 12



Topaz Blue Deep Quartz Black Deep Quartz Black Deep Coupe Plate Coupe Plate Coupe Plate Coupe Plate o RKBQID251 o RKBQID251 25.5cm 10" H: 3.5cm CTN QTY 12





ISLA

Coastal Sand

Code: ANIS











Presentation Plate • ANISIP121 30.5cm 12" CTN QTY 12



Footed Plate CF • ANISIF581 27.6cm 10%" CTN QTY 12



O ANISIP8 1 21cm 81/4" CTN QTY 12



Deep Coupe Plate • ANISID271 28.1cm 11" H: 3.7cm CTN QTY 12



H: 3.5cm

Deep Coupe Plate • ANISID251 25.5cm 10" O ANISIWBL1 28cm 11" 46.8cl 16.5oz CTN QTY 12 CTN QTY 12



Wide Rim Bowl

Wide Rim Bowl
• ANISIWBM1 24cm 9½" 28.4cl 10oz CTN QTY 12

ISLA

Ocean Blue

Code: OCIS











26.1cm 101/4" CTN QTY 12

Plate
• ANISIP651

17cm 6%" CTN QTY 12



23.4cm 9%" CTN QTY 12



21cm 81/4" CTN QTY 12





super vitrified

17cm 6%" CTN QTY 12 28.1cm 11" H: 3.7cm CTN QTY 12



Presentation Plate

OCISIP121

30.5cm 12" CTN QTY 12

Coupe Plate
OCISID251 25.5cm 10" H: 3.5cm CTN QTY 12



Footed Plate

GF • OCISIF111

30.5cm 12"

CTN QTY 12

Wide Rim Bowl © OCISIWBL1 28cm 11" 46.8cl 16.5oz CTN QTY 12



Footed Plate

GE • OCISIF581

27.6cm 10%" CTN QTY 12

Wide Rim Bowl • OCISIWBM1 24cm 9½" 28.4cl 10oz CTN QTY 12





ISLAShale Grey

Code: SHIS













Presentation Plate • SHISIP121 30.5cm 12" CTN QTY 12



Footed Plate
o SHISIF111
30.5cm 12"
CTN QTY 12

Footed Plate
o SHISIF581
27.6cm 10%"
CTN QTY 12



Footed Plate

© SHISIF101

26.1cm 101/4"

CTN QTY 12



Footed Plate

© SHISIF9 1

23.4cm 91/6"

CTN QTY 12



Plate
• SHISIP651
17cm 6%"
CTN QTY 12



Deep Coupe Plate • SHISID271 28.1cm 11" H: 3.7cm CTN QTY 12




Deep Coupe Plate • SHISID251 25.5cm 10" H: 3.5cm CTN QTY 12




Wide Rim Bowl
• SHISIWBL1
28cm 11"
46.8cl 16.5oz
CTN QTY 12









NEW ADDITIONS

ISLA

White

Code: WHIS









Presentation Plate O WHISIP121 © WHISIF111 30.5cm 12" CTN QTY 12



Footed Plate **◯** O WHISIF581 27.6cm 10%" CTN QTY 12

NEW SHAPE



Footed Plate **©** ♥ WHISIF101 26.1cm 101/4" CTN QTY 12



Footed Plate **◯** ♥ WHISIF9 1 23.4cm 91/8" CTN QTY 12



O WHISIP651 17cm 6%" CTN QTY 12



Deep Coupe Plate O WHISID271 28.1cm 11" H: 3.7cm CTN QTY 12



30.5cm 12"

CTN QTY 12



Deep Coupe Plate O WHISID251 25.5cm 10" H: 3.5cm CTN QTY 12



Chefs' Walled Plate Walled Plate WHISIP261 WHISIP211 26cm 101/4" 21cm 81/4" H: 2cm H: 2cm CTN QTY 6 CTN QTY 6



Organic Round Plate WHISOI111 28.6cm 111/4" CTN QTY 12



Organic Round Plate Organic Round Plate WHISOI101 WHISOI8 1 26.4cm 10%" CTN QTY 12 21cm 81/4" CTN QTY 12



Pasta Bowl O WHISIPPB1



30.8cm 121/8 87.5cl 30.5oz CTN QTY 12



46.8cl 16.5oz CTN QTY 12



Wide Rim Bowl O WHISIWBM1 28.4cl 10oz CTN QTY 12



Rimmed Bowl

O WHISIRSB1

24.9cm 93/4"

50cl 17.5oz

CTN QTY 12

Oatmeal Bowl O WHISIPORT 17cm 65%" 25.6cl 9oz CTN QTY 12



Chefs' Oblong Plate WHISIO141 35.5 x 18.9cm 13%" x 7%" CTN QTY 6



Chefs' Oblong Plate WHISIO111 29.5 x 15cm 11¾" x 6" CTN QTY 12



35.5 x 18.8cm

13¾ x 7¾"

CTN QTY 6

CTN QTY 6

Chefs'

O WHISIP8 1

21cm 81/4"

CTN QTY 12

Chefs' Triangle Plate WHISIC351 Triangle Plate
WHISIC301 30.4 x 20.5cm 12 x 8" CTN QTY 6



CTN QTY 6













Beverage Pot

WHISIT151 42.6cl 15oz

CTN QTY 4



Tea Cup

• WHISIT8 1 22cl 8oz H: 6.5cm Dia: 9.5cm CTN QTY 12



Stacking Espresso Cup Saucer **O WHISISM 1** 15cm 5%" WHISISC31 CTN QTY 12 9cl 3oz





















Beverage Pot WHISIT301 85.2cl 30oz CTN QTY 4

WHISL30 1

CTN QTY 6

Replacement Lid Replacement Lid WHISL15 1 CTN QTY 6



Stainless Steel Tea Filter H: 7.2cm 23/4" Dia: 6cm 21/4" CTN QTY 4

(Fits WHISIT151)



Jug **whisiug81** 22.7cl 8oz H: 7cm CTN QTY 4





Jug **WHISIUG21** 5.6cl 2oz H: 4.4cm CTN QTY 12

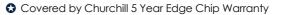


22.7cl 8oz H: 6.2cm Dia: 9 8cm CTN QTY 12






















ISLACutlery

Styled on the Tanner shape, Isla is a statement design featuring a textured embossment. Inspired by the shoreline and the Churchill Isla tableware, Isla cutlery is modern, delicate and suitable for both formal and casual dining settings. The surface creates shadows and highlights, accentuating the form and inviting diners to explore it's tactile appearance.







18/10 Stainless Steel



ISLA CERAMIC FEATURES & BENEFITS

Super Vitrified Body

Super Vitrified is a vitreous body that does not absorb moisture, it is more hygienic and has better heat retention properties. Its high resistance to thermal shock helps reduce breakages and provides superior strength.

Superior Glaze Finish

Protected by our ecoglaze, a high performance glaze that enhances product performance, prolonging the life of the product, improving stain and metal mark resistance and durability.

Decorated Items

Ocean blue and shale grey coloured items are decorated individually by hand, which makes each piece unique. Topaz blue and quartz black pooling effect is achieved with a reactive print. Each piece is unique as it acquires texture and colour through random and spontaneous effects.

Underglaze Decoration

Colour is positioned underglaze, this creates a protective layer to add lasting durability and improve performance during service use.

Footed Plates

Key plate sizes have a foot which is an essential requirement for banqueting. Elevated from the table, easy to carry and transport, allowing air to flow when stacked.

Fully Glazed Base on all Flatware

Prevents damage when stacking.

Improved Face Profile

A defined rim edge to improve food presentation.

Strong & Streamlined

Lightweight, attractive product with a rolled edge that is more than capable in any back of house environment.

5 Year Edge Chip Warranty

Covered by our 5 Year Edge Chip Warranty. \odot Denotes items covered by the warranty.

Microwave & Dishwasher Safe

ISLA CUTLERY FEATURES & BENEFITS

Design Innovation

Exclusively design in-house at our UK studio.

Perfect Partner to Churchill's Ceramics

Designed to complement the extensive Churchill ceramic portfolio.

High Polished Finish

Polished to an exceptional, high mirror finish.

Finest Quality 18/10 Stainless Steel

Manufactured in high quality 18/10 Stainless steel.

Tested to British Quality Standards

Tested to BN EN ISO 8442-2:1998 (Food safety, corrosion resistance, hardness of knife blades)

Dishwasher Safe

Tested to withstand a hospitality dishwasher environment.

Service & Stock

Stocked in our UK based warehouse, with all the benefits of the Churchill continuity and service promise.

Environmentally Friendly

All packaging is fully recyclable

Gauge

The gauge of our ranges are selected for practicality and strength.

*Gauge is measured at the neck of the piece '+' indicates the gauge increases further down the handle.

Designed For The Hospitality Industry

Specifically designed to enhance the hospitality dining environment with durability, comfort and style.

SLA

GLASS FEATURES & BENEFITS

Design Innovation

Exclusively designed in-house by Churchill in the UK.

Perfect Partner to Churchill's Ceramics

Designed to complement the extensive Churchill ceramic portfolio.

Tested to British and European Quality Standards

Food Safety tested (EU 2005/31/EC).

Dishwasher Safe

Tested to withstand a hospitality dishwasher environment. Dishwasher tested (BE EN 12875-4).

Service & Stock

Stocked in our UK warehouse, with all of the benefits of Churchill continuity and service promise.

Environmentally Friendly

Both the glass and the packaging are fully recyclable.

Designed for the Hospitality Industry

Designed in a 6mm thickness for extra durability and strength to enhance the hospitality dining environment.













churchill1795.com f Churchill1795 **y** @churchill1795 ⊚ @Churchill_1795

Tel: +44 (0) 1782 577 566 Fax: +44 (0) 1782 524 355 email: info@churchill1795.com

HEAD OFFICE & STOKE SHOWROOM

No. 1 Marlborough Way Tunstall Stoke-on-Trent ST6 5NZ

LONDON SHOWROOM

Business Design Centre Suite 102 52 Upper Street Islington London N1 0QH

BERLIN SHOWROOM

Rankestraße 8 10789 Berlin Germany

MADRID SHOWROOM

Calle Princesa No 2 7ta Planta Puertas 4 y 5 Madrid 28008 España Tel: 910 004 929



In the printing of this brochure, every effort has been made to ensure perfect reproduction of product colours, but due to printing limitations, they may not be an exact match to the actual product.